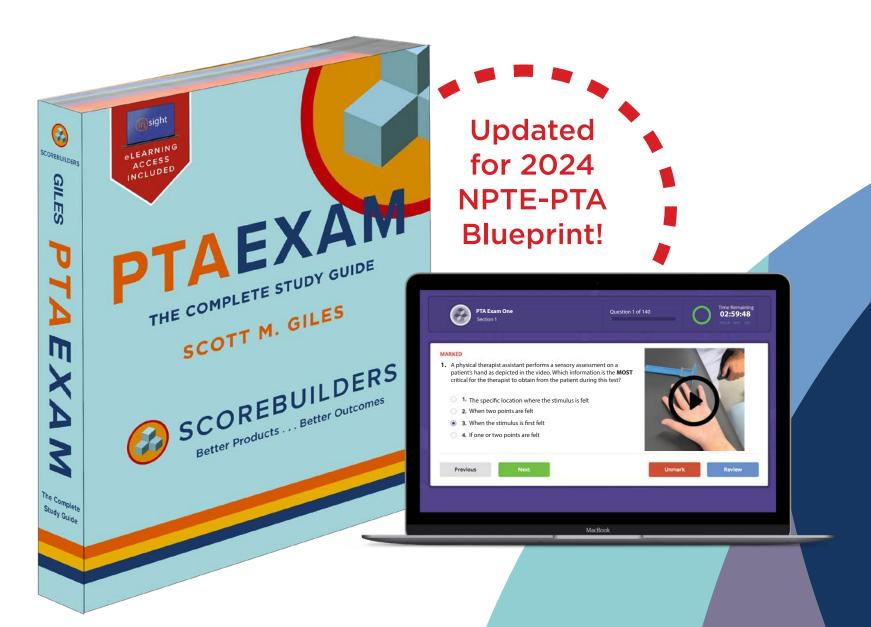
PTAEXAM THE COMPLETE STUDY GUIDE

VIEWBOOK








The Gold Standard



Explore our viewbook to discover why Scorebuilders' **PTAEXAM: The Complete Study Guide** sets a new standard in review book excellence.



PTAEXAM: The Complete Study Guide is the most comprehensive resource available for the NPTE-PTA. The resource includes a complete academic review and the most realistic sample exams available.

Author: Scott Giles PT, DPT, MBA

Pages: 1000

ISBN: 978-1-890989-47-7

Price: \$89.00

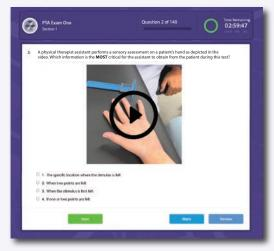


The review book purchase includes access to **Insight**, which contains 420 clinically-oriented questions and detailed explanations of the correct and incorrect answers. Students have the ability to create custom exams and compare their results to other students in a variety of system and content outline areas.

We're Ready for the 2024 Blueprint Change - Are You?

Scorebuilders has been hard at work to ensure you have the latest and greatest information for the NPTE-PTA!







New Academic Content Additions

Neurological Rehabilitation
Pediatrics
Positioning expansion
Integumentary anatomy expansion
Telehealth
Long-COVID
Plus much more!

Video Questions


This type of question consists of traditional text with a short video that provides students with important information and contextual clues necessary to answer exam questions.

Scenario Questions

This type of question consists of a standardized patient scenario that provides information on patient characteristics, pertinent medical history, and current symptoms. Students will be required to answer questions that rely on the specific information presented in the patient scenario.

Content is King







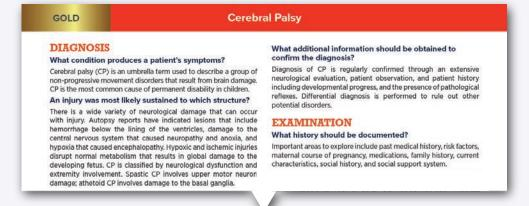


PTAEXAM: The Complete Study Guide's academic review section is unparalleled in its breadth and depth. We don't try to teach students everything there is to know about physical therapy - only the information and strategies they will need to pass the examination.

Left upper quadrant Right upper quadrant		Left lower quadrant	Right lower quadrant	
Gastric ulcer	Hepatomegaly	Perforated colon	Kidney stone	
Perforated colon	Duodenal ulcer	lleitis	Ureteral stone	
Pneumonia	Cholecystitis	Sigmoid diverticulitis	Meckel diverticulum	
Spleen injury	Pneumonia	Kidney stone	Appendicitis	
Spleen rupture	Hepatitis	Ureteral stone	Cholecystitis	
Aortic aneurysm	Biliary stones	Intestinal obstruction	Intestinal obstruction	
Gastrointestinal System Terminology Idhesion: Fibrous bands of tissue that bind together normally eparate anatomic structures. Insatemosis: Joining of two ducts, blood vessels or bowel egments to allow flow from one to the other. An anastomosis may be naturally occurring or may be created during embryonic evelopment, surgery or by pathologic means. scietes: Fluid in the peritional cavity, usually causing abdominal welling. Insatematical cavity was a substance that, when swallowed or given rectally as an aritum: A substance that, when swallowed or given rectally as an		Blopsy: Removal of a sample of tissue taken from the body if study, usually under a microscope. Colectomy: The surgical removal of part or all of the colon. Colenscopy: Visual inspection of the interior of the colon with flexible, lighted instrument inserted through the rectum. Colostomy: The surgical creation of an opening from the col through the abdominia wall. Constipation: Infrequent or difficult passage of stool, secondary an increase in the hardness of the stool. Diarrhea: Abnormal frequency or volume of stool that oft appears as a symptom of certain gastrointestinal pathologies.		

Informative academic information assists students to review and relearn critical NPTE-PTA content.





Clinical application templates guide students through the patient/client management of commonly encountered medical diagnoses.







Deep tendon reflex (DTR) testing can assist the therapist in determining the type of pathology that exists. Absent DTRs will indicate a lesion in the reflex arc itself. If absent reflexes accompany sensory loss in the distribution of the nerve that is supplying a particular reflex, the lesion is found within the afferent arc of the reflex and is located in either the nerve or dorsal horn. If an absent DTR accompanies paralysis, fasciculations or atrophy, the lesion is found within the efferent arc of the reflex and may include the efferent nerve antarior born calls on both

Peripheral neuropathy is the most common etiology surrounding absent reflexes. Associated conditions can include diabetes, alcoholism, vitamin deficiencies such as pernicious anemia, certain cancers, and certain to assenic, vincristine). Neuropathies will typically present with sensory, motor or mixed impairments and may affect all components of the reflex arc.

Hyperactive DTRs are found when there is interruption of the cortical supply to the lower motor neuron (secondary to upper motor neuron lesion). The interruption exists above the segment of the reflex are, with other findings determining localization of the exact lesion. Assessment of the DTRs can provide information as to the level of lesion that exists within the central nervous system.

Spotlight on Safety provides students with critical safety information relevant to selected physical therapy topics.



₹%

Musculoskeletal System Proficiencies

3. Musculoskeletal Lower Extremity Anatomy II

Identify the appropriate term for each of the specified locations. Answers must be selected from the Word Bank and can be used only once.

Word Bank: abductor digiti minimi, abductor hallucis, flexor digitorum brevis, flexor hallucis brevis, lumbricals, quadratus plantae



Proficiencies provide students with an opportunity to determine their competency in a variety of academic areas.





ONSIDER THIS

DOCUMENTATION OF RECORDED MEASURES³

Health care providers work in an integrated fashion to deliver patient care. The patient medical record is one of the primary ways that health care providers keep each other informed of current patient status and other relevant information. As a result, it is critical that health care providers document relevant information in the medical record in a timely and accurate manner. Failure to meet this standard potentially results in ineffective medical care and may jeopardize patient safety.

The results of goniometric measurements can be used to illustrate this point. Let's assume that a therapist reviews the medical record of a patient recovering from a motor vehicle accident, in which the patient sustained multiple lower extremity injuries. Upon reviewing the medical record, the therapist determines that in successive notes the patient's right knee range of motion was described as 10-105 degrees and 10-0-105 degrees.

Although the recorded measurements appear extremely similar, they are in fact very different. 10-105 degrees indicates that the patient's range of motion begins at 10 degrees of knee flexion and ends at 105 degrees of knee flexion (95 degrees of total available movement). Conversely, the use of "0" between the starting and ending values indicates the patient has 10 degrees of knee hyperextension and 105 degrees of knee flexion (115 degrees of total available movement).

Consider This offers students valuable information designed to increase flexibility with core academic content.



CHAPTER ESSENTIALS



Cardiovascular and Pulmonary Systems Essentials

- The components of the cardiac conduction system include the sinoatrial (SA) node, internodal tracts, atrioventricular (AV) node, common AV bundle or bundle of His, right and left bundle branches, and Purkinje fibers.
- Sympathetic nerves stimulate the heart to beat faster (chronotropic effect) and with greater force of contraction (inotropic effect). Parasympathetic nerves slow the heart rate (chronotropic effect) primarily through their influence on the SA node.
- The Valsalva maneuver produces increased intrathoracic pressure, increased central venous pressure, and decreased venous return and should be avoided, especially by patients with heart, blood vessel or lung disease.
- 12. Pulmonary edema can be fatal if not treated. Seek immediate emergency medical assistance if the signs or symptoms of acute pulmonary edema develop including extreme shortness of breath or difficulty breathing, a feeling of suffocating or drowning, wheezing or gasping for breath, anxiety, restlessness or a sense of apprehension or a cough that produces frothy sputum tinged with blood.
- Arterial blood gases evaluate acid-base status (pH), ventilation (PaCO₂), and oxygenation (PaO₂). Mean arterial blood gas values in adults at sea level are: pH = 7.4; PaCO₂ = 40 mm Hg; PaO₂ = 97 mm Hg; HCO₃ = 24 mEq/L.
- A complete blood count (CBC) measures red blood cell count, total white blood cell count, white blood cell differential, platelets, hemoglobin, and hematocrit.

Chapter Essentials allow students to reinforce their mastery of critical academic content.

Designed for Engaging Studying



Scorebuilders' products are known for their creative design and innovative features. Break free from traditional encyclopedic resources and feel the power of well conceived design.





Tables, charts, graphics, and text allow students to quickly assimilate essential academic content.

Our innovative design allows study sessions to be more productive and enjoyable.



Test Drive the NPTE-PTA

PTAEXAM: The Complete Study Guide includes three full-length sample examinations (420 questions) delivered through our eLearning site, Insight.

▶ PTAEXAM ONE: QUESTION 134

A physical therapist assistant uses functional electrical stimulation as part of a treatment regimen designed to improve quadriceps strength. Which on:off time ratio would result in the MOST rapid onset of muscle fatigue?

- 1. 3:1
- 2. 1:4
- 3. 5:1
- 4. 1:6

Question

Our questions are designed to replicate the style, format, and difficulty level of the questions on the NPTE-PTA. The questions are located within our eLearning site Insight.

The on:off time ratio is simply a method to show the relative duration of the on time versus the off time. The muscle contracts during the on time and relaxes during the off time. The greater the on time in relation to the off time, the more rapid the onset of muscle fatigue.

- An on:off time ratio of 3:1 indicates that there is three seconds of on time for every one second of off time. This ratio would promote fatigue, however, it is not the best answer.
- 2. An on:off time ratio of 1:4 indicates that there is one second of on time for every four seconds of off time. This ratio has significantly greater rest periods and therefore fatigue would not tend to be a large factor.
- An on:off time ratio of 5:1 indicates that there is five seconds of on time for every one second of off time. This ratio would promote rapid fatigue given the extremely large on time in relation to the short off time.
- 4. An on:off time ratio of 1:6 indicates that there is one second of on time for every six seconds of off time. This ratio has the greatest rest period and therefore fatigue would not tend to be a factor.

Correct Answer: 3 (Prentice p. 126)



Correct Answer and Resource

This section provides the correct answer and the author name and page number that substantiates the correct answer. A bibliography provides complete information on each resource including the edition used.

Video Explanation

Video explanations provide candidates with the opportunity to watch videos that compare and contrast good, better, and best options for select examination questions.

General Statement

This section introduces relevant subject matter and offers related value added information.

Explanation of the Correct and Incorrect Options

The explanations offer incredibly detailed information supporting why the correct answer is correct and why each incorrect answer is incorrect.


Gold Standard

Our explanation of answers enhance student decision making when choosing between good, better, and best options. Additional features such as test taking tips, level analysis, and academic focus areas help students to remediate identified academic deficiencies.

System: Non-Systems
Content Outline: Interventions

System and Content Outline Assignment

This section assigns a system and content outline category to each question allowing candidates to assess examination performance in unique areas.



Academic Focus Area

This feature immediately directs the user to critical pieces in the academic review section related to the particular subject matter.

Test Taking Tip: It is possible for a candidate to eliminate two of the presented options without having any specific knowledge related to torticollis. The question indicates that the patient presents with marked lateral flexion of the neck to the right. Based on the that particular clinical finding it becomes apparent that the stretch would need to be in the opposite direction (i.e., to the left). Often when presented with information that is unfamiliar, candidates fail to recognize that they can still narrow down the presented options. It is critically important for candidates to use this valuable skill since it can significantly increase the probability of identifying the correct response.

Test Taking Tip

This section offers unique Test Taking Tips, when possible, to assist candidates to use deductive reasoning strategies when academic knowledge alone is not adequate to correctly answer a question.



Scorebuilders'
questions are
thought-provoking,
challenging questions
designed to be
consistent with the
specifications and rigor
of the NPTE-PTA
blueprint.



Level Analysis

This feature allows candidates to analyze their examination performance according to three different levels of questions.

Level 1 - Questions require candidates to possess basic foundational academic knowledge.

Level 2 – Questions require candidates to integrate numerous pieces of information or to apply knowledge in a given clinical scenario.

Level 3 - Questions require candidates to systematically analyze and often interpret information to determine an appropriate course of action. The questions tend to have some degree of subjectivity and candidates are required to assign varying degrees of importance to different variables.



A Technology Monster









Students purchasing our review book receive a unique registration code for our online eLearning site called **Insight**. This site offers students a state of the art testing platform with a sophisticated performance analysis section. Students have the ability to create custom exams and compare their results to other students in a variety of system and content outline areas.

After taking each of the examinations in Insight, candidates utilize the sophisticated performance analysis features to assess their examination performance. A brief description of some of the more prominent performance analysis features is presented.



Gold Standard

Scorebuilders has made a massive investment in technology and uses this competitive advantage to provide students with the most realistic testing experience possible. Continuous innovation and commitment to technology widens the gap between Scorebuilders and all other licensing companies.

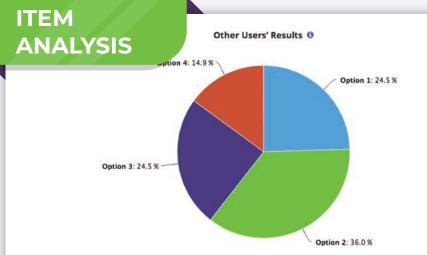
Candidate Score

A candidate's score reflects the number of questions answered correctly for a given examination.

Mean Score

The mean score allows candidates to compare their score to the average score of thousands of other candidates taking the same examination. The mean score accounts for the relative difficulty of the examination and is a critical piece of data for candidates when assessing examination performance.



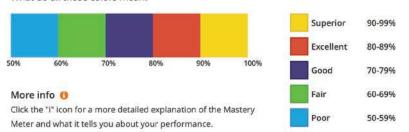


The **item analysis** feature allows candidates to identify the percentage of candidates answering the question correctly and the specific percentages of candidates selecting each of the four options. Candidates can utilize this information to critically evaluate their approach to answering questions and improve future decision making.

MASTERY METER

Mastery Meter

What do all those colors mean?



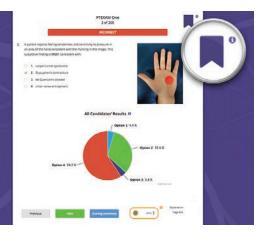
The **Mastery Meter** assigns candidates a level of mastery in each category based on the percentage of questions answered correctly. Candidates should strive to achieve a score of "Superior" or "Excellent" on the Mastery Meter in each category.

SYSTEM AND CONTENT OUTLINE ANALYSES

	Number Correct	Total Questions	% Correct	Mastery Meter		
Musculoskeletal System	23	39	60%	Fair	0	Details
Neuromuscular and Nervous Systems	26	33	80%	Excellent	0	Details
Cardiovascular/Pulmonary and Lymphatic Systems	14	25	55%	Poor	0	Details
Other Systems	20	22	90%	Superior	0	Details
Non-Systems	22	31	70%	Good	0	Details

The system and content outline analyses offer candidates an immediate analysis of their performance in specific areas of the NPTE-PTA. Candidates can click on a given area and immediately review their performance in relation to the mean score of other users. They also have the ability to selectively review questions only within specific system and content outline areas.

STUDY STACK



Our **Study Stack** feature allows candidates to tag specific questions that they would like to review at a later time. Candidates can easily add or remove questions from their Study Stack by simply clicking the bookmark icon. Review a created Study Stack in its entirety or by System area. Customization of remedial activities is a great way to boost examination scores!

Jump Start your Academic Review



Edition Guarantee!

We have always believed that sleep is overrated! As soon as we release a new edition of PTAEXAM: The Complete Study Guide, we immediately get to work on creating the next edition. Our eLearning site Insight includes an Edition Guarantee which delivers periodic updates to existing users of the current edition.

Basecamp - Start Climbing!

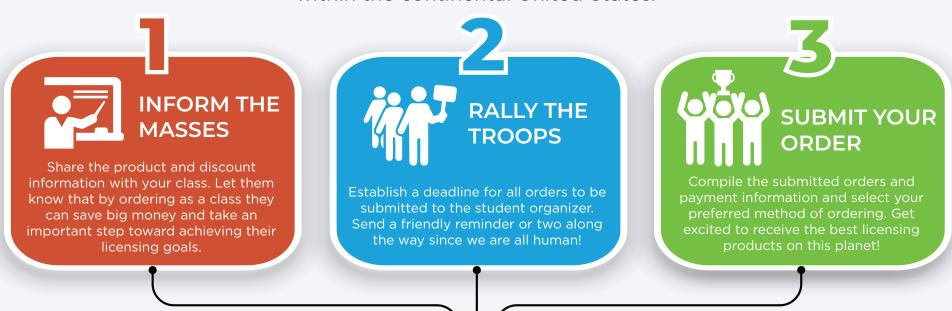
We created an innovative learning tool, **Basecamp**, that provides students with an incredibly efficient complementary product to review academic content within **PTAEXAM**: **The Complete Study Guide**. The content is organized in five distinct Mountains (Musculoskeletal, Neuromuscular, Cardiopulmonary, Other Systems, and Non-Systems) and 120 Trails. Each trail has dedicated assignments, flash cards, videos, and exams. Collectively, **Basecamp** includes 6,000 content-driven questions. A \$25 off coupon for **Basecamp** is included within **Insight**.





Class Orders and Volume Discounts

Take advantage of the opportunity to secure the most comprehensive review book available for the NPTE-PTA at savings of up to 20%. In addition, class orders include free shipping and handling within the continental United States.





Quantity Savings per book

10-19 10% (\$80.10)

20+ 20% (\$71.20)

Organize Your Order Today!

PLUS: Students organizing a group order of 20+ products are eligible to earn a **FREE product** of their choice!



Better Products...Better Outcomes!

If you are a faculty member and considering adopting **PTAEXAM: The Complete Study Guide** into your curriculum, send us an email at info@scorebuilders.com or contact us by phone (207)885-0304.

If you are a student interested in placing a group order, you can download an order form on our website www.scorebuilders.com on the Offers page.



